FLUXWERX。

Ceiling	(S) STRUCTURE INTEGRATED MOUNTING	Туре
Project		
Product		
Notes		







Power Feed Canopy



Suspension Canopy

Installation Example

FEATURES

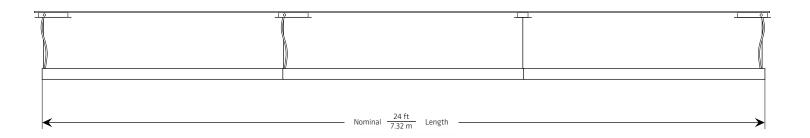
- Integrated driver, suspension and power feed location
- Remote BP driver can be surface mounted to walls or ceilings
- Low profile design for 120V-277 V, 347V, or BP
- For ceiling conditions with surface conduit or recessed J-boxes
- Drivers and architectural canopies can be installed in advance
- Powdercoat sheet metal architectural canopies; no visible fasteners
- Multiple orientations for easy installation and maintenance
- Self-retained architectural canopies with safety cable
- Integral barriered driver enclosure for line and low voltages
- Prewired driver with integral junction boxes
- Supplied with all pushwire and twistwire electrical connectors
- Multiple 1/2" trade knockouts for conduit; rigid or flexible
 - Some driver options have limited compatibility with certain product wiring and mounting type selections. Consult factory for details.

CONSTRUCTION

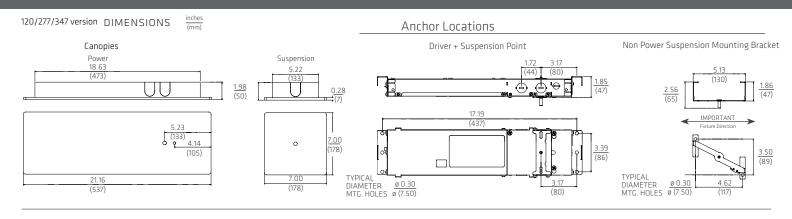
- Frame and driver enclosure formed in 20 gauge CRS; satin coat
- Canopy stamped in 22 gauge steel; white powdercoat
- 1/32" (0.8 mm) stainless steel aircraft cable; factory crimped
- 2 or 4 conductor #20 stranded LV powercord; silvered, clear jacket
- Prewired driver, #18 gauge solid; pushwire and twistwire connectors

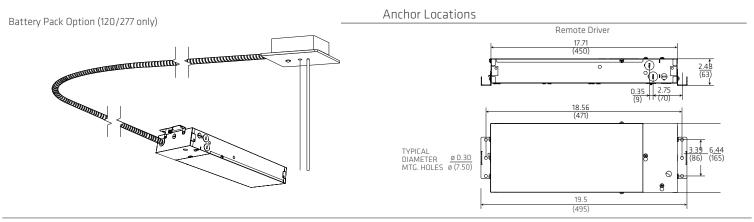
APPROVALS

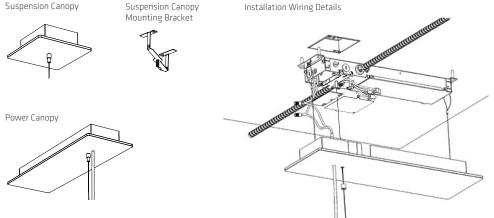
• Certified by UL for dry or damp location installation in US and Canada



FLUXWERX。







Line Voltage Wiring (Driver to Panel)

- Additional 1/2" trade knockout at rear driver for installation with recessed jboxes
- Recessed jbox or conduit and wiring to/from panel;
- supplied and installed by others
- Pushwire connectors supplied by Fluxwerx; connected
- Appropriate fasteners for attachment to building structure supplied and installed by others
- Integral safety restraint aircraft cable

Low Voltage Wiring (Driver to Fixture)

- Twistwire connectors supplied by Fluxwerx; connected by others
- LV powercord preinstalled on fixture by Fluxwerx

